A. González, R. Aragüés, G. López-Nicolás, C. Sagüés. Weighted predictor-feedback formation control in local frames under time-varying delays and switching topology. International Journal of Robust and Nonlinear Control, vol. 30, pp. 3484-3500, 2020. https://doi.org/10.1002/rnc.4954

Weighted predictor-feedback formation control in local frames under time-varying delays and switching topology

Antonio González*, Rosario Aragüés, Gonzalo López-Nicolás, Carlos Sagüés *

Instituto de Investigación en Ingeniería de Aragón, Universidad de Zaragoza, María de Luna 1, 50018 Zaragoza, Spain

ABSTRACT

This paper presents a novel control strategy based on predictor-feedback delay compensation for multiagent systems to reach a prescribed target formation under unknown but bounded communication delays and switching communication topology. Both communication delays and network topology can be subjected to arbitrarily-fast time variations. The key idea is to implement predictor-feedback strategies using only relative measurements between agents expressed in each local agent's frame, with the aim to counteract the negative effect of time delays. Nevertheless, due to the decentralized nature of the control, the presence of time-varying delays and switching communication topology, only *partial* delay compensation is possible. Despite this, we show that better performance can be achieved with our proposal with respect to non-predictor control schemes by introducing a weighting factor for predictor-feedback terms in the control law. Sufficient conditions based on Linear Matrix Inequalities (LMIs) for robust stability are also provided, which allow to easily design the controller parameters in order to maximize the speed of convergence. Finally, simulation results are provided to show the effectiveness of the proposed approach. Copyright © 0000 John Wiley & Sons, Ltd.

KEY WORDS: Delay compensation; Time-varying delay; Multi-agent system; Formation Control; Linear Matrix Inequality (LMI)

1. INTRODUCTION

Formation control for groups of autonomous mobile agents has received an increasing interest in the control community due to its high potential in different domains. A large variety of research areas involving formation control can be mentioned, for example: unmanned aerial vehicle (UAV) formation [6], autonomous multivehicle control [27], cooperative transport [2], etc. A key problem is how to design a distributed control strategy for the multiagent system to achieve a geometrical formation shape [26]. Different formation control strategies have been proposed depending on how the desired target formation is defined, including distance-based formation [24] or position-based formation in terms of absolute [30] and relative positions [5, 25].

It is worthwhile mentioning that a multiagent system constitutes a networked system, where the exchanged information between agents is often delayed due to the time elapsed during data transmission. Hence, time delays become a relevant issue in the stability analysis and synthesis of multiagent systems, since they may degrade the control-loop performance or even lead to instability [22, 14]. This fact has motivated the research of efficient and reliable methodology aimed at analyzing the impact of communication delays in closed-loop stability of multiagent systems [18, 32, 19]. For instance, the convergence of leader-follower synchronization of a network of agents has been studied in [15] by means of Lyapunov-Krasovskii functionals (LKF), including an estimator of time-varying delays in the control scheme to improve leader-tracking performance. In formation control, the stability analysis under time delays has been addressed for leader-based

formation control strategies, such as formation-containment control [20, 29], tracking formation control [17] and multiple-leader based formation control with a stochastic sampling scheme in [28].

On the other hand, it is worthwhile mentioning that leaderless coordinate-free formation control strategies [1, 12, 9] can achieve global convergence to a unique rigid shape in the absence of a global coordinate system and leader agents, bringing more robustness and flexibility. For such coordinate-free formation control methods, the effect of time delays has also been investigated under time-constant delays [1] and further extended to time-varying delays [12, 9], revealing that the speed of convergence is limited by the maximum allowable delay. Nevertheless, despite of the large number of contributions on this topic, little attention has been paid to investigate a possible improvement of the existing trade-off between speed of convergence and the maximum allowable time delay in multiagent formation control systems, which might prevent from reaching the target formation in a *reasonable* time interval if delays are large enough. This fact motivates the research of delay compensation methods applied to formation control synthesis.

The underlying idea behind delay compensation consists in obtaining a future prediction of the system state using past information with prediction horizon equivalent to the worst-case delay. Delay compensation requires prior knowledge of the system model in order to find an equivalent delay-free representation, and has the advantage of simplifying the control design [23, 8, 13]. Nevertheless, in distributed control systems, an *exact* future prediction of the system state cannot be obtained since the overall system model is not available to each agent. This fact, together with the presence of time-varying switching communication topology, makes the predictor-feedback control synthesis a non-trivial task.

Moreover, it is interesting to consider that only relative position measurements, expressed in each local agent's frame, are available. Under these premises, it is not necessary to share a global coordinate reference frame by all the agents. In this framework, different coordinatefree formation control synthesis algorithms were proposed to improve performance against timevarying delays for different communication topologies of the multiagent system: strongly connected communication topology [12], incomplete directed time-invariant topology [9], and time-varying switching topology [10]. Nevertheless, in all cases, the maximum value of the control gain K (and therefore the speed of convergence) is limited by the worst-case delay. This limitation was overcome by applying delay compensation in coordinate-free formation control using multiple Smith predictors [11] with multiagent systems with a complete communication topology. Nevertheless, no conclusion was drawn about delay compensation control synthesis under time-varying delays and switching topology to improve closed-loop performance, which, to the best authors' knowledge, has not been investigated.

As contribution, we propose a novel predictor-feedback formation control strategy for systems with arbitrarily fast time-varying delays and switching topology, where the dynamics performance of the overall system can be improved by introducing a weighting factor for delay compensation terms in the predictor-feedback control. Through Lyapunov-Krasovskii approaches and small gain theory, sufficient conditions based on LMIs are provided in order to ascertain the exponential stability of the multiagent system with guaranteed decay rate performance, allowing to efficiently design the control gain and the weighting factor to maximize the speed of convergence.

2. PROBLEM STATEMENT AND PRELIMINARIES

Consider a multiagent system composed of N agents, modeled as:

$$\dot{q}_i(t) = u_i(t), \qquad i = \{1, ..., N\},$$
(1)

where $q_i(t)$ is the 2 - D position vector of each agent, referred to any arbitrary reference frame. For each pair of agents $j, i \in \{1, ..., N\} \times \{1, ..., N\}, j \neq i$, we define $q_{ji}(t) = q_j(t) - q_i(t)$ and c_{ji} respectively as the current and the desired relative position between them. The control action $u_i(t)$ must be designed to force the multiagent system (1) to reach a prescribed target formation, defined by the following set of interagent position vectors:

$$c_{ji} = (c_{ji,x}, c_{ji,y}), \ \forall [j,i] \in \{1, ..., N\} \times \{1, ..., N\}.$$
(2)

Definition 1

Let $p \ge 1$, and let $\{A_1, \dots, A_p\}$ be a finite collection of graphs. We define $\mathcal{A}_{\sigma(t)} \in \{A_1, \dots, A_p\}$ the time-varying adjacency matrix corresponding to a switching communication graph between all agents of system (1), where $\sigma(t) \in \{1, \dots, p\}$ is a time-varying switching signal. Hence, $\mathcal{A}_{\sigma(t)}$ can be modeled as $\mathcal{A}_{\sigma(t)} = \sum_{s=1}^{p} \lambda_s(t) A_s$, where:

$$\lambda_s(t) = \begin{cases} 1, & \text{if } \sigma(t) = s \\ 0, & \text{otherwise,} \end{cases}$$
(3)

and

$$A_{s} = \begin{bmatrix} 0 & a_{12}^{(s)} & \cdots & a_{1N}^{(s)} \\ a_{21}^{(s)} & 0 & \cdots & a_{2N}^{(s)} \\ \cdots & \cdots & \cdots & \cdots \\ a_{N1}^{(s)} & a_{N2}^{(s)} & \cdots & 0 \end{bmatrix},$$
(4)

where $a_{ji}^{(s)} = 1$ if agent *i* can receive information from agent *j* at instant *t*, and $a_{ji}^{(s)} = 0$ otherwise.

The following assumptions and remarks on multiagent system (1) are considered regarding the communication topology, the reference system available, and the nature of communication delays in order to define the problem to be addressed:

Assumption 1

Each adjacency matrix A_s , s = 1, ..., p defined in (4) corresponds to a directed communication topology, which contains at least a rooted directed spanning tree [4].

Remark 1

The adjacency matrix $A_{\sigma(t)}$ given in Definition 1 is arbitrarily-fast time-varying, that is to say, the switching frequency is not necessarily limited.

Remark 2

The agents do not share a global reference frame.

Remark 3

The communication links between two agents *i* and *j* are affected by unknown arbitrarily-fast timevarying delays $\delta_{ji}(t)$ but bounded $\delta_1 \leq \delta_{ji}(t) \leq \delta_2$, $\forall t \geq 0$, where $\delta_1, \delta_2 \geq 0$ are known constants. Moreover, the functions $\delta_{ji}(t)$ are not necessarily symmetric $\delta_{ji}(t) \neq \delta_{ij}(t)$ and not necessarily continuous.

3. PREDICTOR-FEEDBACK FORMATION CONTROL

Let t_k be the sampling instants $t_k = kT_s$, k = 0, 1, 2, ... with sampling period $T_s > 0$. Hence, let us introduce the following time-triggered predictor-feedback formation control strategy for system (1):

$$u_{i,k} = K \frac{1}{T_s} \sum_{j=1}^{N} a_{ji,k} \left(q_{ji,k-\tau_{ji,k}} - R(\hat{\phi}_{i,k} - \phi_i) c_{ji} \right)$$

$$-\gamma K \frac{N}{2} \left(\sum_{f=1}^{\tau_1} u_{i,k-f} + \sum_{f=1}^{\tau_2} u_{i,k-f} \right),$$
(5)

Copyright © 0000 John Wiley & Sons, Ltd. Prepared using rncauth.cls

where K > 0 is the control gain, $0 \le \gamma \le 1$ is a weighting factor for prediction terms (discussed later in Remark 6), $q_{ji,k-\tau_{ji,k}}$ are the available delayed relative position measurements to agent *i*, acquired at instants t_k , k = 0, 1, ..., and $a_{ji,k} = a_{ji}(t_k) = \sum_{i=1}^p \lambda_s(t_k)a_{ji}^{(s)}$, where $\lambda_s(.)$ and $a_{ji}^{(s)}$ are given in Definition 1. The function R(.) denotes the 2 - D rotation matrix, where ϕ_i is the rotation angle of each local agent's frame (assumed to be time-invariant), and $\hat{\phi}_{i,k}$ is the local rotation angle estimation, obtained by the following consensus law:

$$\hat{\phi}_{i,k+1} = \hat{\phi}_{i,k} + v_{i,k} \tag{6}$$

where

$$v_{i,k} = K \sum_{j=1}^{N} a_{ji,k} \left(\hat{\phi}_{ji,k-\tau_{ji,k}} - \phi_{ji} \right)$$

$$-\gamma K \frac{N}{2} \left(\sum_{f=1}^{\tau_1} v_{i,k-f} + \sum_{f=1}^{\tau_2} v_{i,k-f} \right),$$
(7)

being $\phi_{ji} = \phi_j - \phi_i$ and $\hat{\phi}_{ji,k} = \hat{\phi}_{j,k} - \hat{\phi}_{i,k}$ the available measurements of the relative misalignment angles and their estimations, respectively.

Remark 4

The discrete-time delays $\tau_1 \leq \tau_{ji,k} \leq \tau_2$ are obtained from the value rounded up to the next highest integer of the continuous-time delay $\delta_1 \leq \delta_{ji}(t_k) \leq \delta_2$. leading to $\tau_{ji,k} = ceil(\delta_{ji}(t_k)/T_s)$ with $\tau_1 = ceil(\delta_1/T_s)$, $\tau_2 = ceil(\delta_2/T_s)$. Hence, the total delay will include the remaining time between the time instant in which a measurement is received, and the sampling instant t_k in which the last received measurement is processed. This remaining time can be therefore expressed as $T_s \tau_{ji,k} - \delta_{ji}(t_k)$, which is bounded by the sampling period T_s . Hence, T_s should be chosen sufficiently small with respect to communication delays in order to minimize the delay increment induced by sampling.

Remark 5

All relative position measurements $q_{ji,k}$ in (5) are expressed in each local agent's frame, whose orientation ϕ_i is not available to each agent due to the absence of a global shared reference frame (see Remark 2). To overcome this problem, we have introduced the consensus law (6)-(7) in order to find an agreement for a common reference frame, where the consensus parameters K, γ must be designed to guarantee that $\lim_{k\to\infty} R(\varepsilon_{i,k}) c_{ji} = R(\alpha)c_{ji}$ in (5), being $\varepsilon_{i,k} = \hat{\phi}_{i,k} - \phi_i$ the estimation error of the rotation angle of each local agent's frame, and α the rotation angle of the agreed reference frame between all agents. The convergence analysis of (6)-(7), together with the formation control law (5), is later addressed in Remark 7 and Theorem 1. The closed-loop system (1) with the proposed formation control (5) and (6) can be written in discrete-time form as:

$$q_{i,k+1} = q_{i,k} + T_s u_{i,k}$$

$$= q_{i,k} + K \sum_{j=1}^{N} a_{ji,k} \left(q_{ji,k-\tau_{ji,k}} - R(\varepsilon_{i,k}) c_{ji} \right)$$

$$- \gamma K N \frac{T_s}{2} \left(\sum_{f=1}^{\tau_1} u_{i,k-f} + \sum_{f=1}^{\tau_2} u_{i,k-f} \right),$$

$$\hat{\phi}_{i,k+1} = \hat{\phi}_{i,k} + v_{i,k}$$

$$= \hat{\phi}_{i,k} + K \sum_{j=1}^{N} a_{ji,k} \left(\hat{\phi}_{ji,k-\tau_{ji,k}} - \phi_{ji} \right)$$

$$- \gamma K \frac{N}{2} \left(\sum_{f=1}^{\tau_1} v_{i,k-f} + \sum_{f=1}^{\tau_2} v_{i,k-f} \right).$$
(8)

where $q_{i,k}$ are all agent's position vectors. Also, from (8) we have that $T_s u_{i,k} = q_{i,k+1} - q_{i,k}$ and $\hat{\phi}_{i,k+1} - \hat{\phi}_{i,k} = v_{i,k}$. Hence, we obtain the following equivalences:

$$\frac{T_s}{2} \left(\sum_{f=1}^{\tau_1} u_{i,k-f} + \sum_{f=1}^{\tau_2} u_{i,k-f} \right) = q_{i,k} - \frac{1}{2} q_{i,k-\tau_1} - \frac{1}{2} q_{i,k-\tau_2},$$

$$\frac{1}{2} \left(\sum_{f=1}^{\tau_1} v_{i,k-f} + \sum_{f=1}^{\tau_2} v_{i,k-f} \right) = \hat{\phi}_{i,k} - \frac{1}{2} \hat{\phi}_{i,k-\tau_1} - \frac{1}{2} \hat{\phi}_{i,k-\tau_2}$$
(9)

and the dynamic equations given in (8) can therefore be reformulated as:

$$q_{i,k+1} = (1 - \gamma KN) q_{i,k} + K \sum_{j=1}^{N} a_{ji,k} \left(q_{ji,k-\tau_{ji,k}} - R(\varepsilon_{i,k}) c_{ji} \right) + \gamma K \frac{N}{2} \left(q_{i,k-\tau_{1}} + q_{i,k-\tau_{2}} \right), \hat{\phi}_{i,k+1} = (1 - \gamma KN) \hat{\phi}_{i,k} + K \sum_{j=1}^{N} a_{ji,k} \left(\hat{\phi}_{ji,k-\tau_{ji,k}} - \phi_{ji} \right) + \gamma K \frac{N}{2} \left(\hat{\phi}_{i,k-\tau_{1}} + \hat{\phi}_{i,k-\tau_{2}} \right).$$
(10)

Now, let us introduce the following definitions:

Definition 2

Given two agents i and j, we define the relative formation error as:

$$e_{ji,k} = q_{ji,k} - R\left(\alpha\right)c_{ji} \tag{11}$$

where α is the agreement for the rotation angle of the reference frame, which must be reached by the consensus law (6)-(7) (see Remark 5). \Box

Definition 3

Given two agents i and j, we define the relative consensus error as:

$$\varepsilon_{ji,k} = \varepsilon_{j,k} - \varepsilon_{i,k},\tag{12}$$

or equivalently

$$\varepsilon_{ji,k} = \hat{\phi}_{ji,k} - \phi_{ji},\tag{13}$$

where $\varepsilon_{i,k}$ is introduced in Remark 5.

With the above definitions and (10), we finally obtain the closed-loop system model expressed in terms of the relative errors $\varepsilon_{ji,k}$ and $e_{ji,k}$:

$$\varepsilon_{ji,k+1} = (1 - \gamma KN) \varepsilon_{ji,k}$$

$$+ K \sum_{m=1}^{N} \left(a_{mj,k} \varepsilon_{mj,k-\tau_{mj,k}} - a_{mi,k} \varepsilon_{mi,k-\tau_{mi,k}} \right)$$

$$+ \gamma K \frac{N}{2} \left(\varepsilon_{ji,k-\tau_{1}} + \varepsilon_{ji,k-\tau_{2}} \right),$$

$$e_{ji,k+1} = (1 - \gamma KN) e_{ji,k}$$

$$+ K \sum_{m=1}^{N} a_{mj,k} \left(e_{mj,k-\tau_{mj,k}} + \omega_{mj,k} \right)$$

$$- K \sum_{m=1}^{N} a_{mi,k} \left(e_{mi,k-\tau_{mi,k}} + \omega_{mi,k} \right)$$

$$+ \gamma K \frac{N}{2} \left(e_{ji,k-\tau_{1}} + e_{ji,k-\tau_{2}} \right),$$

$$(14a)$$

where

$$\omega_{ji,k} = R(\alpha)c_{ji} - R(\varepsilon_{i,k})c_{ji} \tag{15}$$

Remark 6

On the one hand, by setting $\gamma = 0$ in (5) and (7), we obtain the non-predictor formation control given in [10], where the maximum value of K (and therefore the speed of convergence) is limited by the worst-case delay. On the other hand, by setting $\gamma = 1$, the closed-loop system (14a)-(14b) renders delay-free in the presence of a strongly connected communication graph (that is to say, $a_{mj,k} =$ $a_{mi,k} = 1, \forall j, i, i \neq j, \forall k \ge 0$) and known time-constant delays $\tau_{mj,k} = \tau_{mi,k} = \tau_1 = \tau_2 \equiv h$. In this case, the maximum speed of convergence can be achieved by setting K = 1/N, as can be deduced from the expressions:

$$e_{ji,k+1} = (1 - KN) e_{ji,k} + K \sum_{m=1}^{N} (\omega_{mj,k} - \omega_{mi,k}),$$

$$\varepsilon_{ji,k+1} = (1 - KN) \varepsilon_{ji,k},$$
(16)

which are obtained from (14a) and (14b) by applying the equivalence $\sum_{m=1}^{N} (e_{mj,k} - e_{mi,k}) = -Ne_{ji,k}$, $\sum_{m=1}^{N} (\varepsilon_{mj,k} - \varepsilon_{mi,k}) = -N\varepsilon_{ji,k}$. Hence, the novelty introduced in the proposed formation control relies on the prediction terms introduced in the rightmost part of (5) and (7) weighted by the scalar factor $0 \le \gamma \le 1$, which offers an extra degree of freedom to improve closed-loop performance in the control design. Moreover, it is worthwhile to recall that our predictor-based delay compensation is implemented by using only relative measurements expressed in each local agent's frame (decentralized predictor). As shown later, a suitable choice of the weighting factor γ and the control gain K, may improve the closed-loop performance with respect to $\gamma = 0$ (non-predictor) and $\gamma = 1$. Indeed, the proposed approach can be viewed as a *partial* delay compensation weighted by γ , whose benefits are later discussed.

Definition 4

Given a discrete-time system $x_{k+1} = f(x_k)$ with some initial condition x_0 , we say that the system is β -stable if x_k converges with some decay rate $0 < \beta < 1$, that is: $||x_k|| \leq \mathcal{B}||x_0||\beta^{-k}$, $\forall k \geq 0$, for some $\mathcal{B} > 0$. \Box Control synthesis objective: Find the control parameters K and γ in order to maximize the speed of convergence (or minimize β) of the formation control system (14a)-(14b).

4. STABILITY ANALYSIS

This section addresses the robust β -stability analysis of the formation control system (1) and (5). To this end, we first obtain an equivalent interconnected representation for the closed-loop multiagent system (Section 4.1), which will be useful later to address the robust stability analysis (Section 4.2) and control synthesis (Remark 8) by small gain theory.

4.1. An equivalent interconnected closed-loop system model

The following lemma finds the equivalent closed-loop system model given in Fig. 1 for (1), (5) and (6), where the interconnected systems $S_1 - \Delta_1$ and $S_2 - \Delta_2$ correspond to (14a) and (14b) respectively, with

$$\omega_{k} = (\omega_{21,k}, \, \omega_{31,k}, \, \omega_{41,k}, \, \cdots, \, \omega_{N1,k}, \\
\omega_{12,k}, \, \omega_{32,k}, \, \omega_{42,k}, \, \cdots, \, \omega_{N2,k}, \\
\cdots, \, \cdots, \, \cdots, \, \cdots, \\
\omega_{1N,k}, \, \omega_{2N,k}, \, \omega_{3N,k}, \, \cdots, \, \omega_{N-1N,k})^{T},$$
(17)

and $\omega_{ji,k}$ defined in (15). The forward subsystems S_1 , S_2 are Linear Parameter Varying (LPV) systems with time-constant delays, and the feedback systems Δ_1 and Δ_2 are uncertain normbounded time-varying operators which contain all sources of time-varying delay mismatches.

Lemma 1

The closed-loop formation control system (14a) and (14b) is equivalent to the interconnected system given in Fig. 1, where:

$$S_{1}: \begin{cases} \varepsilon_{k+1} = (1 - \gamma KN) \varepsilon_{k} \\ + (T^{+} \mathcal{G}_{k} T) (\varepsilon_{k-\tau_{1}} + \varepsilon_{k-\tau_{2}}) + \tau (T^{+} \mathcal{H}_{k}) \rho_{k}, \\ y_{k}^{\rho} = -\gamma KNT \varepsilon_{k} + (\mathcal{G}_{k} T) (\varepsilon_{k-\tau_{1}} + \varepsilon_{k-\tau_{2}}) + \tau \mathcal{H}_{k} \rho_{k}, \\ \Delta_{1}: \rho_{k} = \Delta_{1,k} y_{k}^{\rho}, \end{cases}$$

$$S_{2}: \begin{cases} e_{k+1} = (1 - \gamma KN) e_{k} + (T^{+} \mathcal{G}_{k} T \otimes I_{2}) (e_{k-\tau_{1}} + e_{k-\tau_{2}}) \\ + \tau (T^{+} \mathcal{H}_{k} \otimes I_{2}) \xi_{k} + K \mathcal{H}_{k} \omega_{k}, \end{cases}$$

$$y_{k}^{\xi} = -\gamma KN (T \otimes I_{2}) e_{k} + (\mathcal{G}_{k} T \otimes I_{2}) (e_{k-\tau_{1}} + e_{k-\tau_{2}}) \\ + \tau (\mathcal{H}_{k} \otimes I_{2}) \xi_{k} + K \mathcal{H}_{k} \omega_{k}, \end{cases}$$

$$\Delta_{2}: \xi_{k} = \Delta_{2,k} y_{k}^{\xi}$$

$$(18)$$

where

$$\varepsilon_{k} = \begin{pmatrix} \varepsilon_{21,k}, & \cdots, & \varepsilon_{N1,k} \end{pmatrix}^{T} \in \mathcal{R}^{N-1},$$

$$e_{k} = \begin{pmatrix} e_{21,k}, & \cdots, & e_{N1,k} \end{pmatrix}^{T} \in \mathcal{R}^{2(N-1)},$$
(19)

Copyright © 0000 John Wiley & Sons, Ltd. Prepared using rncauth.cls

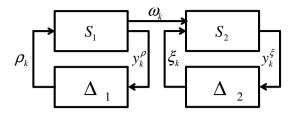


Figure 1. Interconnected system model for the multiagent system (1) with (5), (6) and (7).

and ω_k is defined in (17). $\Delta_{1,k} \in \mathcal{R}^{\bar{N}}$ and $\Delta_{2,k} \in \mathcal{R}^{2\bar{N}}$ with $\bar{N} = N(N-1)$ are unitary normbounded time-varying operators with diagonal structure: $||\Delta_{1,k}||_{\infty} \leq 1$, $||\Delta_{2,k}||_{\infty} \leq 1$, and

$$\tau = \tau_2 - \tau_1, \qquad \bar{N} = N(N-1)$$

$$\mathcal{G}_k = \frac{K}{2} \left(\gamma N \cdot I_{\bar{N}} + \mathcal{F}_k \right), \qquad \mathcal{H}_k = \frac{K}{2} \mathcal{F}_k,$$

$$\mathcal{F}_k = \sum_{s=1}^p \lambda_{s,k} F_s, \quad F_s = (T_1 - T_2) \otimes \mathbf{1}_{1 \times (N-1)} \cdot diag(\bar{a}_s),$$

$$T^+ = \begin{bmatrix} I_{N-1} & \mathbf{0}_{(N-1) \times (\bar{N}-N+1)} \end{bmatrix}, \qquad T = (T_1 - T_2) \begin{bmatrix} \mathbf{0}_{1 \times (N-1)} \\ I_{N-1} \end{bmatrix},$$

$$T_1 = \begin{bmatrix} \left(\mathcal{I}_N^1 \right)^T & \cdots & \left(\mathcal{I}_N^N \right)^T \end{bmatrix}^T, \qquad T_2 = I_N \otimes \mathbf{1}_{(N-1) \times 1}$$

$$(20)$$

where \bar{a}_s gathers all the entries of (4), arranged as:

$$\bar{a}_{s} = \left(a_{21}^{(s)}, a_{31}^{(s)}, a_{41}^{(s)}, \cdots, a_{N1}^{(s)}, \\ a_{12}^{(s)}, a_{32}^{(s)}, a_{42}^{(s)}, \cdots, a_{N2}^{(s)}, \\ \cdots, \cdots, \cdots, \cdots, \\ a_{1N}^{(s)}, a_{2N}^{(s)}, a_{3N}^{(s)}, \cdots, a_{N-1N}^{(s)}\right)^{T}.$$
(21)

and the scalar functions $\lambda_{s,k} = \lambda_s(t)|_{t=kT_s}$ with $\lambda_s(t)$ are defined in (3). The symbol \otimes stands for the Kronecker product, and the symbols \mathcal{I}_N^r , $1 \leq r \leq N$ stand for matrices of dimension $(N-1) \times N$ obtained from the identity matrix I_N by removing its r_{th} row.

Proof

Let us obtain separately the subsystem models $S_1 - \Delta_1$ and $S_2 - \Delta_2$: Subsystem $S_1 - \Delta_1$: First, let us write $\varepsilon_{ji,k-\tau_{ji,k}}$ as

$$\varepsilon_{ji,k-\tau_{ji,k}} = \frac{1}{2} \left(\varepsilon_{ji,k-\tau_1} + \varepsilon_{ji,k-\tau_2} + \tau \rho_{ji,k} \right)$$
(22)

where $\tau = \tau_2 - \tau_1$ and

$$\rho_{ji,k} = \frac{2}{\tau} \left(\varepsilon_{ji,k-\tau_{ji,k}} - \frac{1}{2} \left(\varepsilon_{ji,k-\tau_1} + \varepsilon_{ji,k-\tau_2} \right) \right).$$
(23)

Copyright © 0000 John Wiley & Sons, Ltd. *Prepared using rncauth.cls*

$$\varepsilon_{ji,k+1} = (1 - \gamma KN)\varepsilon_{ji,k}$$

$$+ \frac{K}{2} \left(\gamma N \varepsilon_{ji,k-\tau_1} + \sum_{m=1}^{N} \left(a_{mj,k} \varepsilon_{mj,k-\tau_1} - a_{mi,k} \varepsilon_{mi,k-\tau_1} \right) \right)$$

$$+ \frac{K}{2} \left(\gamma N \varepsilon_{ji,k-\tau_2} + \sum_{m=1}^{N} \left(a_{mj,k} \varepsilon_{mj,k-\tau_2} - a_{mi,k} \varepsilon_{mi,k-\tau_2} \right) \right)$$

$$+ \frac{\tau K}{2} \left(\sum_{m=1}^{N} a_{mj,k} \rho_{mj,k} - \sum_{m=1}^{N} a_{mi,k} \rho_{mi,k} \right).$$

$$(24)$$

By applying Lemma 2 (see Appendix), it can be deduced that there exists a time-varying operator $\Delta_{ii,k}^{(1)} \in \mathcal{R}$ satisfying $||\Delta_{ii,k}^{(1)}||_{\infty} \leq 1$ and:

$$\rho_{ji,k} = \Delta_{ji,k}^{(1)} y_{ji,k}^{\rho},$$
(25)

where $\rho_{ji,k}$ is the input defined in (23), and

$$y_{ji,k}^{\rho} = \varepsilon_{ji,k+1} - \varepsilon_{ji,k} \tag{26}$$

Note the equivalence $\sum_{m=1}^{N} (a_{mj,k}\varepsilon_{mj,k} - a_{mi,k}\varepsilon_{mi,k}) = \mathcal{F}_k\bar{\varepsilon}_k$, with \mathcal{F}_k given in (20) and $\bar{\varepsilon}_k$ given below in (28). Hence, all the dynamic equations (24), (25) and (26) can be put in matricial form as:

$$\bar{\varepsilon}_{k+1} = (1 - \gamma KN) \,\bar{\varepsilon}_k + \mathcal{G}_k \bar{\varepsilon}_{k-\tau_1} + \mathcal{G}_k \bar{\varepsilon}_{k-\tau_2} + \tau \mathcal{H}_k \rho_k, \tag{27a}$$

$$\rho_k = \Delta_{1,k} y_k^{\rho}, \qquad \Delta_{1,k} = diag\left(\Delta_{21,k}^{(1)}, \cdots, \Delta_{N-1N,k}^{(1)}\right)$$
(27b)

$$y_k^{\rho} = -\gamma K N \bar{\varepsilon}_k + \mathcal{G}_k \bar{\varepsilon}_{k-\tau_1} + \mathcal{G}_k \bar{\varepsilon}_{k-\tau_2} + \tau \mathcal{H}_k \rho_k, \qquad (27c)$$

where τ , \mathcal{G}_k , \mathcal{H}_k are defined in (20), and

$$\bar{\varepsilon}_{k} = [\varepsilon_{21,k}, \cdots, \varepsilon_{N-1N,k}]^{T} \in \mathcal{R}^{N(N-1)},$$

$$\rho_{k} = [\rho_{21,k}, \cdots, \rho_{N-1N,k}]^{T} \in \mathcal{R}^{N(N-1)},$$

$$y_{k}^{\rho} = [y_{21,k}^{\rho}, \cdots, y_{N-1N,k}^{\rho}]^{T} \in \mathcal{R}^{N(N-1)}$$
(28)

are augmented vectors containing respectively all terms $\varepsilon_{ji,k}$, $\rho_{ji,k}$, $y_{ji,k}^{\rho}$, arranged in a similar fashion as ω_k given in (17).

Note that all the relative errors e_{ji} , ε_{ji} , $j \neq i$ can be expressed as a function of e_{j1} , ε_{j1} , j = i2,..., N. Hence, (27a) and (27c) can equivalently be modeled as the interconnected subsystem $S_1 - \Delta_1$ by applying the state transformations $\varepsilon_k = T^+ \overline{\varepsilon}_k$, $\overline{\varepsilon}_k = T \varepsilon_k$ and $\rho_k = \Delta_{1,k} y_{\rho_k}$.

Subsystem $S_2 - \Delta_2$: Analogously, let us write $e_{ji,k-\tau_{ji,k}}$ as

$$e_{ji,k-\tau_{ji,k}} = \frac{1}{2} \left(e_{ji,k-\tau_1} + e_{ji,k-\tau_2} + \tau \xi_{ji,k} \right)$$
(29)

where $\tau = \tau_2 - \tau_1$ and

$$\xi_{ji,k} = \frac{2}{\tau} \left(e_{ji,k-\tau_{ji,k}} - \frac{1}{2} \left(e_{ji,k-\tau_1} + e_{ji,k-\tau_2} \right) \right).$$
(30)

Copyright © 0000 John Wiley & Sons, Ltd. Prepared using rncauth.cls

Applying (29), system (14b) can be rewritten as:

$$e_{ji,k+1} = (1 - \gamma KN)e_{ji,k}$$

$$+ \frac{K}{2} \left(\gamma N e_{ji,k-\tau_{1}} + \sum_{m=1}^{N} \left(a_{mj,k}e_{mj,k-\tau_{1}} - a_{mi,k}e_{mi,k-\tau_{1}} \right) \right)$$

$$+ \frac{K}{2} \left(\gamma N e_{ji,k-\tau_{2}} + \sum_{m=1}^{N} \left(a_{mj,k}e_{mj,k-\tau_{2}} - a_{mi,k}e_{mi,k-\tau_{2}} \right) \right)$$

$$+ \frac{\tau K}{2} \left(\sum_{m=1}^{N} a_{mj,k}\xi_{mj,k} - \sum_{m=1}^{N} a_{mi,k}\xi_{mi,k} \right)$$

$$+ K \left(\sum_{m=1}^{N} a_{mj,k}\omega_{mj,k} - \sum_{m=1}^{N} a_{mi,k}\omega_{mi,k} \right).$$
(31)

By applying Lemma 2 (see Appendix), it can be deduced that there exists a time-varying operator $\Delta_{ji,k}^{(2)} \in \mathcal{R}^2$ satisfying $||\Delta_{ji,k}^{(2)}||_{\infty} \leq 1$, and:

$$\xi_{ji,k} = \Delta_{ji,k}^{(2)} y_{ji,k}^{\xi}, \tag{32}$$

where

$$y_{ji,k}^{\xi} = e_{ji,k+1} - e_{ji,k}.$$
(33)

The rest of the proof can be completed following the same steps as for subsystem $S_1 - \Delta_1$ by taking into account ω_k in (17), and defining

$$\bar{e}_{k} = [e_{21,k}, \cdots, e_{N-1N,k}]^{T} \in \mathcal{R}^{2N(N-1)},$$

$$\xi_{k} = [\xi_{21,k}, \cdots, \xi_{N-1N,k}]^{T} \in \mathcal{R}^{2N(N-1)},$$

$$y_{k}^{\xi} = [y_{21,k}^{\xi}, \cdots, y_{N-1N,k}^{\xi}]^{T} \in \mathcal{R}^{2N(N-1)},$$

$$\Delta_{2,k} = diag \left(\Delta_{21,k}^{(2)}, \cdots, \Delta_{N-1N,k}^{(2)} \right),$$
(34)

and applying the state transformations $e_k = (T^+ \otimes I_2) \bar{e}_k$, $\bar{e}_k = (T \otimes I_2) e_k$.

Remark 7

Note that $\varepsilon_{i,k} = \hat{\phi}_{i,k} - \phi_i$ converges to the agreed rotation angle α if and only if subsystem $S_1 - \Delta_1$ is robustly stable for any time-varying delay and switching topology. In this case, all the entries $\omega_{ji,k}$ given in (15) vanish, as long as $k \to \infty$, and the term $R(\hat{\phi}_{i,k} - \phi_i)c_{ji}$ in (5) converges to the rotated reference frame $R(\alpha)c_{ji}$. Hence, the stability of the overall system (18) can be ascertained by proving the stability of $S_1 - \Delta_1$ and $S_2 - \Delta_2$ separately.

As pointed out in Remark 6, only partial delay compensation might be achievable due to the presence of time-varying delay mismatches and switching topology in the decentralized setup considered here. Next sections address the stability analysis and control design (parameters K and γ) to improve closed-loop performance in terms of speed of convergence.

4.2. Sufficient LMI conditions for stability analysis

This section gives sufficient conditions based on LMIs for the β -stability of the multiagent system (1) with the proposed predictor-based formation control (5). Note that the equivalent system model given in Lemma 1 (see Fig. 1) is composed of two systems: $(S_1 - \Delta_1)$ and $(S_2 - \Delta_2)$ respectively. In accordance with Remark 7, the β - stability of the overall system can be demonstrated by proving separately that the two interconnected systems $(S_1 - \Delta_1)$ and $(S_2 - \Delta_2)$ are stable, as explained in the following theorem:

Theorem 1

Given the controller parameters $0 \le \gamma \le 1$, K > 0, the lower and upper bound delays τ_1, τ_2 , and the decay rate β , system (1) with control law (5) is β -stable if there exist symmetric matrices $P, Q_1, Q_2, Z_1, Z_2 \in \mathbb{R}^{N-1} > 0$ and positive scalars $v_1, v_2, \cdots, v_{\bar{N}}$ such that the following LMIs hold, $\forall s \in [1, \cdots, p]$:

$$\Pi_{s} = \begin{bmatrix} \Pi & \Omega_{1,s}^{T}P & \Omega_{2,s}^{T}Z & \Omega_{3,s}^{T}W\\ (*) & -P & 0 & 0\\ (*) & (*) & -Z & 0\\ (*) & (*) & (*) & -W \end{bmatrix} < 0$$
(35)

where

and τ, F_s, T, T^+ defined in Lemma (1).

Proof

From the equivalence given in Lemma 1, the convergence of the formation control can be proved by checking the robust stability of system (18). First, let us go with system $S_1 - \Delta_1$: Stability of $S_1 - \Delta_1$: Consider the following Lyapunov-Krasovskii functional:

$$V_k = V_{1,k} + V_{2,k} + V_{3,k}, (37)$$

where

$$V_{1,k} = \varepsilon_k^T P \varepsilon_k,$$
(38)

$$V_{2,k} = \sum_{m=1}^{\tau_1} \beta^{2(m-1)} \varepsilon_{k-m}^T Q_1 \varepsilon_{k-m} + \sum_{m=1}^{\tau_2} \beta^{2(m-1)} \varepsilon_{k-m}^T Q_2 \varepsilon_{k-m},$$
(38)

$$V_{3,k} = \tau_1 \sum_{f=1}^{\tau_1} \sum_{m=1}^{f} \beta^{2(f-1)} \eta_{k-m}^T Z_1 \eta_{k-m} + \tau_2 \sum_{f=1}^{\tau_2} \sum_{m=1}^{f} \beta^{2(f-1)} \eta_{k-m}^T Z_2 \eta_{k-m}$$

Copyright © 0000 John Wiley & Sons, Ltd. *Prepared using rncauth.cls*

$$\begin{aligned} \Delta_{1,k}^{V} &= \varepsilon_{k+1}^{T} P \varepsilon_{k+1} - \beta^{2} \varepsilon_{k}^{T} P \varepsilon_{k} \end{aligned} \tag{39} \\ &= \chi_{k}^{T} \left(\Xi_{1} + \Omega_{1,k}^{T} P \Omega_{1,k} \right) \chi_{k}, \\ \Delta_{2,k}^{V} &= \varepsilon_{k}^{T} (Q_{1} + Q_{2}) \varepsilon_{k} - \beta^{2\tau_{1}} \varepsilon_{k-\tau_{1}}^{T} Q_{1} \varepsilon_{k-\tau_{1}} - \beta^{2\tau_{2}} \varepsilon_{k-\tau_{2}}^{T} Q_{2} \varepsilon_{k-\tau_{2}} \\ &= \chi_{k}^{T} \Xi_{2} \chi_{k}, \\ \Delta_{3,k}^{V} &= (\tau_{1} \mu_{1}) \eta_{k}^{T} Z_{1} \eta_{k} + (\tau_{2} \mu_{2}) \eta_{k}^{T} Z_{2} \eta_{k} \\ &- \beta^{2\tau_{1}} \left(\tau_{1} \sum_{m=k-\tau_{1}}^{k-1} \eta_{m}^{T} Z_{1} \eta_{m} \right) - \beta^{2\tau_{2}} \left(\tau_{2} \sum_{m=k-\tau_{2}}^{k-1} \eta_{m}^{T} Z_{2} \eta_{m} \right), \end{aligned}$$

and

$$\Xi_{1} = diag \begin{pmatrix} -\beta^{2} P, & 0, & 0, & 0 \end{pmatrix},$$

$$\Xi_{2} = diag \begin{pmatrix} Q_{1} + Q_{2}, & -\beta^{2\tau_{1}} Q_{1}, & -\beta^{2\tau_{2}} Q_{2}, & 0 \end{pmatrix},$$
(40)

where $\Omega_{i,k} = \sum_{s=1}^{p} \lambda_{s,k} \Omega_{i,s}$, i = 1, 2, 3 with $\lambda_{s,k} = \lambda(kT_s)$ defined in (3), $\Omega_{i,s}$ defined in (36), and $\chi_k = \begin{bmatrix} \varepsilon_k^T & \varepsilon_{k-\tau_1}^T & \varepsilon_{k-\tau_2}^T & \rho_k^T \end{bmatrix}^T$. Applying Jensen's inequality [3], we have that

$$-\tau_{1} \sum_{m=k-\tau_{1}}^{k-1} \eta_{m}^{T} Z_{1} \eta_{m} \leq \left(\sum_{m=k-\tau_{1}}^{k-1} \eta_{m}^{T}\right) Z_{1} \left(\sum_{m=k-\tau_{1}}^{k-1} \eta_{m}\right)$$

$$= \left(\varepsilon_{k} - \varepsilon_{k-\tau_{1}}\right)^{T} Z_{1} \left(\varepsilon_{k} - \varepsilon_{k-\tau_{1}}\right),$$

$$-\tau_{2} \sum_{m=k-\tau_{2}}^{k-1} \eta_{m}^{T} Z_{2} \eta_{m} \leq \left(\sum_{m=k-\tau_{2}}^{k-1} \eta_{m}^{T}\right) Z_{2} \left(\sum_{m=k-\tau_{2}}^{k-1} \eta_{m}\right)$$

$$= \left(\varepsilon_{k} - \varepsilon_{k-\tau_{2}}\right)^{T} Z_{2} \left(\varepsilon_{k} - \varepsilon_{k-\tau_{2}}\right).$$

$$(41)$$

Also, recalling that $Z = \tau_1 \mu_1 Z_1 + \tau_2 \mu_2 Z_2$, $\eta_k = \varepsilon_{k+1} - \varepsilon_k$, and $\Omega_{2,k} = \sum_{s=1}^p \lambda_{s,k} \Omega_{2,s}$, i = 1, 2, 3 with $\Omega_{2,s}$ defined in (36), we obtain the following equivalence:

$$\tau_1 \mu_1 \eta_k^T Z_1 \eta_k + \tau_2 \mu_2 \eta_k^T Z_2 \eta_k = \chi_k^T \left(\Omega_{2,k}^T Z \Omega_{2,k} \right) \chi_k \tag{42}$$

Replacing (41) and (42) into $\Delta_{3,k}^V$ in (39) we obtain:

$$\Delta_{3,k}^{V} \le \chi_{k}^{T} \left(\Omega_{2,k}^{T} Z \Omega_{2,k} \right) \chi_{k} + \chi_{k}^{T} \Xi_{3} \chi_{k}^{T}, \tag{43}$$

where

$$\Xi_{3} = \begin{bmatrix} -\beta^{2\tau_{1}}Z_{1} - \beta^{2\tau_{2}}Z_{2} & \Pi_{12} & \Pi_{13} & 0\\ (*) & -\beta^{2\tau_{1}}Z_{1} & 0 & 0\\ (*) & (*) & -\beta^{2\tau_{1}}Z_{2} & 0\\ (*) & (*) & (*) & 0 \end{bmatrix}.$$
(44)

Noting that W > 0 defined in (36) is of diagonal structure, there exists a diagonal matrix $\mathcal{X} = diag(x_1, ..., x_{\bar{N}})$ for some scalars $x_i \neq 0$, $i = 1, ..., \bar{N}$ such that $W = \mathcal{X}^2$ and $\mathcal{X}\Delta_{1,k} = \Delta_{1,k}\mathcal{X}, \forall k \geq 0$, taking into account the diagonal structure of the time-varying operator $\Delta_{1,k}$ given in (27b). To prove the stability of the interconnected system $S_1 - \Delta_1$, it suffices to prove that the fulfilment of (35) implies the two conditions given in Theorem 2: (i) the internal β -stability of system S_1 , and (ii) the condition $||\mathcal{X}S_1\mathcal{X}^{-1}||_{\infty} < 1$. Both conditions can be ensured by proving the existence of a diagonal matrix W > 0 and a Lyapunov-Krasovskii functional (37) such that the

following inequality is true:

$$\Delta_k^V + \left(y_k^\rho\right)^T W y_k^\rho - \rho_k^T W \rho_k < 0, \tag{45}$$

where $\Delta_k^V = \Delta_{1,k}^V + \Delta_{2,k}^V + \Delta_{3,k}^V$. From (39) and taking into account that $y_k^\rho = \Omega_{3,k}\chi_k$, $\mathcal{G}_k = \sum_{s=1}^p \lambda_{s,k}G_s$, $\mathcal{H}_k = \sum_{s=1}^p \lambda_{s,k}H_s$ and the inequality (43), the above inequality (45) is fulfilled if

$$\sum_{s=1}^{p} \lambda_{s,k} \left(\Xi + \Omega_{1,s}^{T} P \Omega_{1,s} + \Omega_{2,s}^{T} Z \Omega_{2,s} + \Omega_{3,s}^{T} W \Omega_{3,s} \right) < 0,$$
(46)

where $\Xi = \Xi_1 + \Xi_2 + \Xi_3$ being Ξ_1 , Ξ_2 and Ξ_3 defined in (40) and (44). Note from Definition 1 and $\lambda_{s,k} = \lambda_s(t_k)$ the following properties: $0 \le \lambda_s(t_k) \le 1$ and $\sum_{s=1}^p \lambda_s(t_k) = 1$, $t_k = kT_s$, $\forall k \ge 0$. Hence, the inequality (46) is true if the following LMIs hold, $\forall s = 1, ..., p$:

$$\Xi + \Omega_{1,s}^T P \Omega_{1,s} + \Omega_{2,s}^T Z \Omega_{2,s} + \Omega_{3,s}^T W \Omega_{3,s} < 0$$
(47)

Finally, applying Schur Complement in $\Omega_{1,s}^T P \Omega_{1,s}$, $\Omega_{2,s}^T Z \Omega_{2,s}$ and $\Omega_{3,s}^T W \Omega_{3,s}$, it can be seen that (35) and (47) are equivalent, concluding the first part of the proof.

Stability of $S_2 - \Delta_2$: Proceeding in a similar way as (45), consider the inequality:

$$\Delta_k^V + \left(y_k^{\xi}\right)^T \left(W \otimes I_2\right) y_k^{\xi} - \xi_k^T \left(W \otimes I_2\right) \xi_k < 0, \tag{48}$$

and the Lyapunov-Krasovskii function:

$$V_{1,k} = e_k^T (P \otimes I_2) e_k,$$

$$V_{2,k} = \sum_{m=1}^{\tau_1} \beta^{2(m-1)} e_{k-m}^T (Q_1 \otimes I_2) e_{k-m} + \sum_{m=1}^{\tau_2} \beta^{2(m-1)} e_{k-m}^T (Q_2 \otimes I_2) e_{k-m},$$

$$V_{3,k} = \tau_1 \sum_{f=1}^{\tau_1} \sum_{m=1}^{f} \beta^{2(f-1)} \nu_{k-m}^T (Z_1 \otimes I_2) \nu_{k-m} + \tau_2 \sum_{f=1}^{\tau_2} \sum_{m=1}^{f} \beta^{2(f-1)} \nu_{k-m}^T (Z_2 \otimes I_2) \nu_{k-m},$$
(49)

where $\nu_k = e_{k+1} - e_k$. From (18) and following the same steps (39)-(47), we obtain the following conditions with s = 1, ..., p:

$$\left(\Xi + \Omega_{1,s}^T P \Omega_{1,s} + \Omega_{2,s}^T Z \Omega_{2,s} + \Omega_{3,s}^T W \Omega_{3,s}\right) \otimes I_2 < 0$$

$$(50)$$

By applying Lemma 3, we obtain that the above inequalities (50) are equivalent to:

$$I_2 \otimes \left(\Xi + \Omega_{1,s}^T P \Omega_{1,s} + \Omega_{2,s}^T Z \Omega_{2,s} + \Omega_{3,s}^T W \Omega_{3,s}\right) < 0$$

$$\tag{51}$$

by pre- and post-multiplying by some permutation matrix \mathcal{P} . Finally, it can be seen that (51) is true if and only if (47) holds, which is equivalent to (35) by Schur Complement.

Hence, the fulfilment of LMIs (35) implies that subsystems $S_1 - \Delta_1$ and subsystem $S_1 - \Delta_1$ are robustly β -stable. Therefore, the overall system given in Lemma 1 is stable, taking into account that ω_k vanishes if subsystem $S_1 - \Delta_1$ is stable (as discussed in Remark 7). Finally, the proof is concluded from the equivalence stated in Lemma 1 with the closed-loop system (14a) and (14b).

A feasible solution for a set of LMIs can be found by using numerical efficient and reliable algorithms based on convex optimization approaches (e.g., interior point [21]), which are available in standard commercial libraries (LMI Control Toolbox [7], SeDuMi [16], etc).

Remark 8

The design of K, γ can be addressed by applying dichotomic search in Theorem 1 inside the range values K > 0 and $0 \le \gamma \le 1$ with the objective of minimizing β (maximum speed of convergence).

Table I. Control designs under time-varying delays and the switching topology given in Fig. 2 (Simulation 1). First row, non-predictor. Second row: proposed weighted predictor and Third row: predictor with $\gamma = 1$. Rightmost column: decay rate β

Control method	K	γ	β
no-predictor	$0.5 \cdot 10^{-3}$	0	0.9999
weighted predictor	$4.2 \cdot 10^{-3}$	0.61	0.9994
predictor	$3.6 \cdot 10^{-3}$	1	0.9995

5. SIMULATION RESULTS

In this section, two comparative examples are provided in order to illustrate the effectiveness of the proposed weighted predictor-feedback formation control in the presence of time delays and time-varying switching communication topology.

5.1. Simulation 1

Consider a multiagent system (1) composed of N = 12 agents. In the aim to show the benefits of the proposed weighted predictor-based control approach, the following three control strategies are given for comparative purposes:

- (i) Non-predictor feedback control: (5)-(6) ($\gamma = 0$).
- (ii) Weighted predictor-feedback control: (5)-(6).
- (iii) Predictor-feedback control (5)-(6) with $\gamma = 1$.

Let the sampling period be $T_s = 0.05s$. The objective is to design the above controllers to reach the target formation depicted in Fig. 2 (solid blue line) as fast as possible. The non-predictor and predictor-feedback control (cases (i) and (iii)) are designed by applying Theorem 1 and dichotomic search in K > 0 with $\gamma = 0$ and $\gamma = 1$ respectively in order to minimize the decay rate β . The weighted predictor-feedback controller parameters are designed with the same objective by means of Theorem 1 and dichotomic search (see Remark 8) in K > 0 and $0 \le \gamma \le 1$. As a result, we obtain the control parameters given in Table I which ensure for each control design the β -stability of the formation control with β given in the rightmost column of Table I, for any time-varying delays satisfying $\tau_1 \le \tau_{ji,k} \le \tau_2$ with $\tau_1 = 389, \tau_2 = 391$ and switching topology $\mathcal{A}_{\sigma(t)} \in [A_1, A_2, A_3]$, with $\{A_1, A_2, A_3\}$ given in Fig. 2.

Simulation results are depicted in Fig. 4, where the above control strategies (see Table I) are compared in the presence of time-varying delays $340 \le \tau_{ji,k} \le 440$ (see rightmost side of Fig. 3) and switching topology $\mathcal{A}_{\sigma(t)} \in [A_1, A_2, A_3]$ with $\{A_1, A_2, A_3\}$ given in Fig. 2, and $\sigma(t)$ depicted in the leftmost side of Fig. 3. The left, middle and right parts of Fig. 4 show respectively the system response using non-predictor control design (given in Table I, first row), the proposed weighted predictor-feedback design (given in Table I, second row), and the predictor-feedback design with $\gamma = 1$ (give in Table I, third row). The upper part in Fig. 4 depicts the trajectories followed by each agent. The middle part represents the time evolution of the estimation of the rotation angle of the reference frame $\hat{\phi}_i$ made by each agent from (6), and the lower part gives the time evolution of the normalized cost functions $J_{1,k}$ (solid blue line) and $J_{2,k}$ (dashed red line), defined as

$$J_{1,k} = \frac{\sum_{i=1}^{N} ||u_{i,k}||^2}{\sum_{i=1}^{N} ||u_{i,0}||^2}, \quad J_{2,k} = \frac{\sum_{i=1}^{N} ||v_{i,k}||^2}{\sum_{i=1}^{N} ||v_{i,0}||^2}$$
(52)

where $u_{i,k}$ and $v_{i,k}$ are respectively defined in (5) and (6).

Note that in all three cases, the multiagent system is exponentially stable and the estimations $\hat{\phi}_i$, i = 1, ..., 12 converge to the agreed rotation angle of the global reference frame ($\alpha \approx -2.4rad$). However, the minimum time required to reach the formation for this multiagent system with the

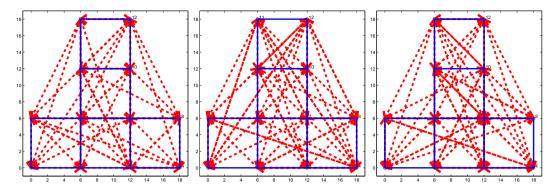


Figure 2. Target formation (solid blue lines) and switching communication topology (dashed red lines) with A_s , s = 1, 2, 3 for Simulation 1.

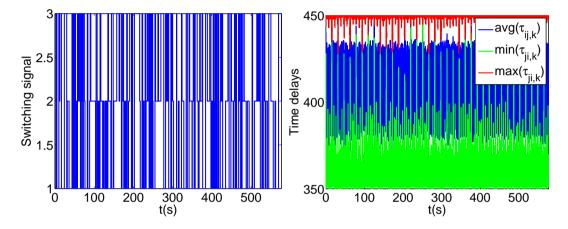


Figure 3. Left: Time-varying switching signal $\sigma(t) \in \{1, 2, 3\}$ for the communication topology $\mathcal{A}_{\sigma(t)} \in \{A_1, A_2, A_3\}$ with $A_i, i = 1, 2, 3$ given in Fig. 2. Right: time-varying delays (average value, minimum and maximum) for Simulation 1.

given time-varying delay interval is around 600s (see second and third row in left column, Fig. 4), being not possible to achieve faster convergence by using non-predictor control. However, by using predictor-feedback control with the designed controller parameters, the setting time is reduced to 100s approximately (more than six times faster). It can also be appreciated how the trajectories followed by each agent are visibly improved using the proposed control scheme. Also, note that by choosing $\gamma = 1$, the maximum convergence speed is a bit slower than using weighting predictor (around 150s), which reveals the effectiveness of delay compensation weighted by $\gamma = 0.61$ in the sense of faster convergence. For a fair comparison, the same time-varying delay and time-varying switching topology patterns (given in Fig. 3) have been used to perform all simulations.

5.2. Simulation 2

Consider the same multiagent system as in the previous example, but defining a switching communication topology with lower degree of connectivity (see Fig 5, dashed red line). We proceed as in Simulation 1 with sampling period $T_s = 0.05s$, obtaining the control parameters given in Table II which ensure the β -stability of the formation control for any time-varying delays satisfying $\tau_1 \leq \tau_{ji,k} \leq \tau_2$ with $\tau_1 = 34, \tau_2 = 36$ and switching topology $\mathcal{A}_{\sigma(t)} \in [A_1, A_2, A_3]$, with $\{A_1, A_2, A_3\}$ given in Fig. 5.

Simulation results are depicted in Fig. 7, where the control strategies given in Table II are compared under time-varying delays $30 \le \tau_{ji,k} \le 40$ given in the rightmost side of Fig. 6, and switching topology $\mathcal{A}_{\sigma(t)} \in [A_1, A_2, A_3]$ with $\sigma(t)$ depicted in the leftmost side of Fig. 6. In all

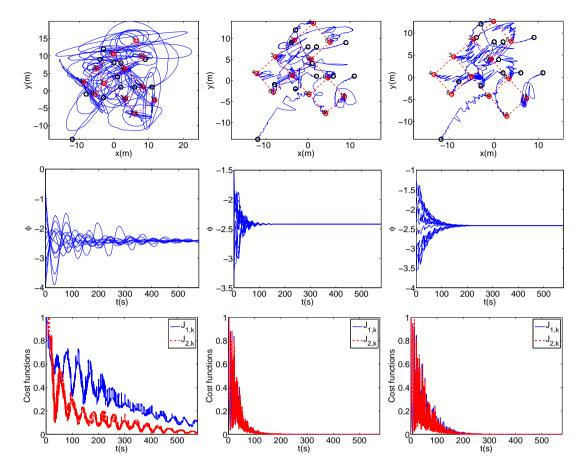


Figure 4. Comparative results between non-predictor (left), proposed weighted predictor (middle), and predictor control (right) given in Table I under time-varying delays $340 \le \tau_{ji,k} \le 440$ and switching topology $\mathcal{A}_{\sigma(t)} \in [A_1, A_2, A_3]$ given in Fig. 2 (Simulation 1). First row: trajectories followed by each agent. Second row: Estimation of the angle $\hat{\phi}_i$, and Third row: Normalized cost functions $J_{1,k}$ and $J_{2,k}$ in (52)

Table II. Control designs under time-varying delays and switching topology given in Fig. 5 (Simulation 2).
First row, non-predictor. Second row: proposed weighted predictor. Rightmost column: decay rate β

Control method	K	γ	β
no-predictor	$7.5 \cdot 10^{-3}$	0	0.9997
weighted predictor	$66.7 \cdot 10^{-3}$	0.28	0.9996
predictor	$56.2 \cdot 10^{-3}$	1	0.9999

three cases, the multiagent system is exponentially stable. However, it can be appreciated that by using the weighted predictor with $\gamma = 0.28$, the faster response is achieved with a settling time less than 150s, whereas by setting $\gamma = 1$, the formation control is not reached after 150s due to slower convergence. Note that only a slight improvement can be appreciated with respect to non-predictor control ($\gamma = 0$) in comparison to Simulation 1. Hence, one can conclude that the effectiveness of delay compensation decreases as long as the degree of connectivity in the communication graph is lower. This fact means that the predictor-feedback term has less capability to counteract delays under weaker connected graphs since the prediction becomes less reliable, which is consistent with the design of a lower value for the weighting factor γ for prediction terms in the proposed formation control: $\gamma = 0.28$ in this case vs $\gamma = 0.61$ in case of stronger connectivity (Simulation 1).

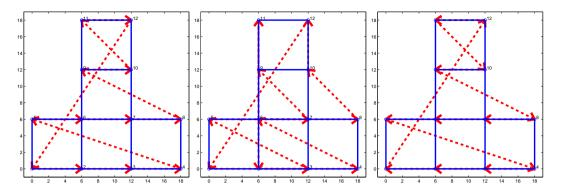


Figure 5. Target formation (solid blue lines) and switching communication topology with lower degree of connectivity (dashed red lines) with A_s , s = 1, 2, 3 for Simulation 2.

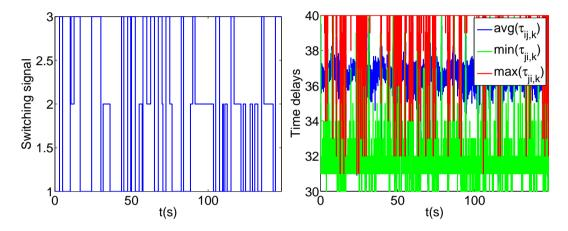


Figure 6. Left: Time-varying switching signal $\sigma(t) \in \{1, 2, 3\}$ for the communication topology $\mathcal{A}_{\sigma(t)} \in \{A_1, A_2, A_3\}$ with $A_i, i = 1, 2, 3$ given in Fig. 5 (Simulation 2). Right: time-varying delays (average value, minimum and maximum) for Simulation 2.

6. CONCLUSIONS AND PERSPECTIVES

We have presented in this paper a weighted predictor-feedback control strategy for systems with time-varying communication delays and switching communication topology. By properly designing the control gain and the weighting factor, better agents' trajectories and convergence ratios can be achieved in comparison to non-predictor feedback control, even in case of communication topology with low degree of connectivity. Future developments could address other relevant issues in formation control, such as guaranteeing the absence of collisions, or implementing event-triggered protocols with the objective of reducing the bandwidth usage and energy consumption.

APPPENDIX

Theorem 2

(Scaled Small Gain Theorem)[14] (Chapter 8) Given two subsystems S and Δ , the interconnected system y = Se, $e = \Delta y$ is robustly stable for any interconnected time-varying uncertain system Δ with $||\Delta||_{\infty} \leq 1$ if the following two conditions hold: (i) The system S is internally stable and (ii) there exist a regular matrix \mathcal{X} such that $\mathcal{X}\Delta = \Delta \mathcal{X}$ and $||\mathcal{X}S\mathcal{X}^{-1}||_{\infty} < 1$.

Lemma 2

Given a discrete-time signal ε_k and any arbitrary sequence of integer numbers τ_k satisfying

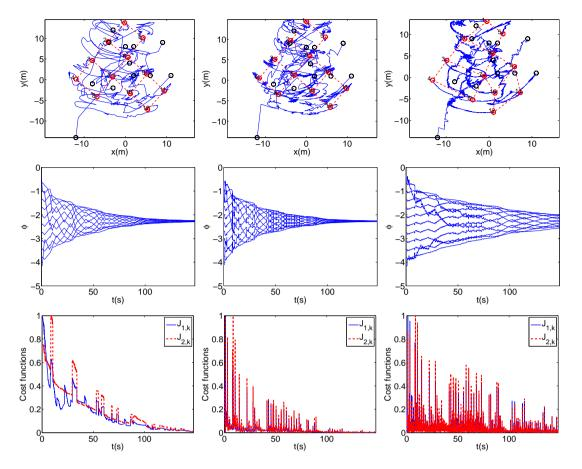


Figure 7. Comparative results between non-predictor (left), proposed weighted predictor (middle), and predictor control (right) given in Table II under time-varying delays $30 \le \tau_{ji,k} \le 40$ and switching topology $\mathcal{A}_{\sigma(t)} \in [A_1, A_2, A_3]$ given in Fig. 5 (Simulation 2). First row: trajectories followed by each agent. Second row: Estimation of the angle $\hat{\phi}_i$, and Third row: Normalized cost functions $J_{1,k}$ and $J_{2,k}$ in (52)

 $\tau_1 \leq \tau_k \leq \tau_2, \ \forall k \geq 0. \ \text{Let} \ y_k^{\rho} = \varepsilon_{k+1} - \varepsilon_k \ \text{and}$

$$\rho_k = \frac{2}{\tau} \left(\varepsilon_{k-\tau_k} - \frac{1}{2} \left(\varepsilon_{k-\tau_1} + \varepsilon_{k-\tau_2} \right) \right), \tag{53}$$

where $\tau = \tau_2 - \tau_1$. Then, the time-varying operator $\Delta_d : y_k^{\rho} \to \rho_k$ renders $\rho_k = \frac{1}{\tau} \sum_{i=k-\tau_2}^{k-\tau_1-1} f_{\rho}(i) y_{\rho,i}$, where

$$f_{\rho}(i) = \begin{cases} 1 & \text{if } i < k - \tau_k - 1, \\ -1 & \text{otherwise,} \end{cases}$$
(54)

and satisfies $||\Delta_d||_{\infty} \leq 1$, where the symbol $||.||_{\infty}$ denotes the largest possible \mathcal{L}_2 induced norm of a general operator.

Proof

The proof is an adaptation of a similar result given in [31, Lemma 2] for continuous-time systems. \Box

Lemma 3

[9] Given two square matrices A and B, the following equivalence holds:

$$\mathcal{P}^{T}\left(A\otimes B\right)\mathcal{P}=B\otimes A\tag{55}$$

ACKNOWLEDGEMENTS

This work was supported by projects COMMANDIA SOE2/P1/F0638 (Interreg Sudoe Programme, ERDF), PGC2018-098719-B-I00 (MCIU/ AEI/ FEDER, UE) and Fundación Universitaria Antonio Gargallo (project 2018/B004).

REFERENCES

- Miguel Aranda, Gonzalo López-Nicolás, Carlos Sagüés, and Michael M Zavlanos. Coordinate-free formation stabilization based on relative position measurements. *Automatica*, 57:11–20, 2015.
- He Bai and John T Wen. Cooperative load transport: A formation-control perspective. *IEEE Transactions on Robotics*, 26(4):742–750, 2010.
- 3. Corentin Briat. Convergence and equivalence results for the jensen's inequality application to time-delay and sampled-data systems. *IEEE Transactions on Automatic Control*, 56(7):1660–1665, 2011.
- Francesco Bullo, Jorge Cortes, and Sonia Martinez. Distributed control of robotic networks: a mathematical approach to motion coordination algorithms, volume 27. Princeton University Press, 2009.
- Dimos V Dimarogonas and Kostas J Kyriakopoulos. A connection between formation infeasibility and velocity alignment in kinematic multi-agent systems. *Automatica*, 44(10):2648–2654, 2008.
- Xiwang Dong, Bocheng Yu, Zongying Shi, and Yisheng Zhong. Time-varying formation control for unmanned aerial vehicles: Theories and applications. *IEEE Transactions on Control Systems Technology*, 23(1):340–348, 2015.
- 7. P Gahinet, A Nemirovski, AJ Laub, and M Chilali. LMI Control Toolbox. The MathWorks Inc. 1995, 1995.
- 8. P Garcia, A Gonzalez, P Castillo, R Lozano, and P Albertos. Robustness of a discrete-time predictor-based controller for time-varying measurement delay. *IFAC Proceedings Volumes*, 43(2):367–372, 2010.
- Antonio González, Rosario Aragüés, Gonzalo López-Nicolás, and Carlos Sagüés. Stability analysis of nonholonomic multiagent coordinate-free formation control subject to communication delays. *International Journal of Robust and Nonlinear Control*, 28(14):4121–4138, 2018.
- Antonio González, Rosario Aragüés, Gonzalo López-Nicolás, and Carlos Sagüés. Formation control synthesis in local frames under communication delays and switching topology: An LMI approach. In American Control Conference (ACC), Philadelphia, PA, USA, July 10-12, 2019, pages 5328–5333, 2019.
- 11. Antonio González, Miguel Aranda, Gónzalo López-Nicolás, and Carlos Sagüés. Time delay compensation based on smith predictor in multiagent formation control. *IFAC-PapersOnLine*, 50(1):11645–11651, 2017.
- Antonio González, Miguel Aranda, Gonzalo López-Nicolás, and Carlos Sagüés. Robust stability analysis of formation control in local frames under time-varying delays and actuator faults. *Journal of the Franklin Institute*, 356(2):1131–1153, 2019.
- Antonio González, Antonio Sala, and Roberto Sanchis. LK stability analysis of predictor-based controllers for discrete-time systems with time-varying actuator delay. Systems & Control Letters, 62(9):764–769, 2013.
- 14. Keqin Gu, Jie Chen, and Vladimir L Kharitonov. *Stability of time-delay systems*. Springer Science & Business Media, 2003.
- Justin R Klotz, Serhat Obuz, Zhen Kan, and Warren E Dixon. Synchronization of uncertain euler–lagrange systems with uncertain time-varying communication delays. *IEEE Transactions on Cybernetics*, 48(2):807–817, 2018.
- 16. Y Labit, Dimitri Peaucelle, and D Henrion. SeDuMi interface 1.02: a tool for solving LMI problems with SeDuMi. In *IEEE International Symposium on Computer Aided Control System Design*, pages 272–277, 2002.
- 17. Tao Li, Zhipeng Li, Haitao Zhang, and SM Fei. Formation tracking control of second-order multi-agent systems with time-varying delay. *Journal of Dynamic Systems, Measurement, and Control*, 140(11):111015, 2018.
- Weixun Li, Zengqiang Chen, and Zhongxin Liu. Leader-following formation control for second-order multiagent systems with time-varying delay and nonlinear dynamics. *Nonlinear Dynamics*, 72(4):803–812, 2013.
- Huiwei Liu, Hamid Reza Karimi, Shengli Du, Weiguo Xia, and Chongquan Zhong. Leader-following consensus of discrete-time multiagent systems with time-varying delay based on large delay theory. *Information Sciences*, 417:236 – 246, 2017.
- Kaien Liu, Guangming Xie, and Long Wang. Containment control for second-order multi-agent systems with time-varying delays. Systems & Control Letters, 67:24–31, 2014.
- 21. Yurii Nesterov and Arkadii Nemirovskii. Interior-point polynomial methods in convex programming. SIAM (Philadelphia, P.A), 1994.
- Silviu-Iulian Niculescu. Delay effects on stability: a robust control approach, volume 269. Springer Science & Business Media, 2001.
- 23. Julio E Normey-Rico. Control of dead-time processes. Springer Science & Business Media, 2007.
- Kwang-Kyo Oh and Hyo-Sung Ahn. Formation control of mobile agents based on inter-agent distance dynamics. Automatica, 47(10):2306–2312, 2011.
- Kwang-Kyo Oh and Hyo-Sung Ahn. Formation control and network localization via orientation alignment. *IEEE Transactions on Automatic Control*, 59(2):540–545, 2014.
- Kwang-Kyo Oh, Myoung-Chul Park, and Hyo-Sung Ahn. A survey of multi-agent formation control. *Automatica*, 53:424–440, 2015.

- 27. Wei Ren and Ella Atkins. Distributed multi-vehicle coordinated control via local information exchange. *International Journal of Robust and Nonlinear Control*, 17(10-11):1002–1033, 2007.
- Housheng Su, Jinxin Zhang, and Xia Chen. A stochastic sampling mechanism for time-varying formation of multiagent systems with multiple leaders and communication delays. *IEEE Transactions on Neural Networks and Learning Systems*, 30(12):3699–3707, 2019.
- Fuyong Wang, Hongyong Yang, Zhongxin Liu, and Zengqiang Chen. Containment control of leader-following multi-agent systems with jointly-connected topologies and time-varying delays. *Neurocomputing*, 260:341–348, 2017.
- Michael M Zavlanos and George J Pappas. Distributed formation control with permutation symmetries. In 46th IEEE Conference on Decision and Control, pages 2894–2899, 2007.
- Lin Zhao, Huijun Gao, and Peng Shi. Stability and stabilization of TS fuzzy systems with time-varying delay: An input-output approach. In 50th IEEE Conference on Decision and Control and European Control Conference (CDC-ECC), pages 8285–8290, 2011.
- 32. Bin Zhou and Zongli Lin. Consensus of high-order multi-agent systems with large input and communication delays. *Automatica*, 50(2):452–464, 2014.